

EMBRACE MENTAL HEALTH CENTER (EMHC)

CLINIC MONTHLY INDICATORS

REPORT 35



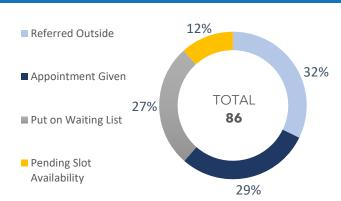
Disclaimer: The below numbers are meant to offer a snapshot of the activities hosted and beneficiaries served at the Embrace Mental Health Center. While information is recorded as accurately as possible, not all information is available at all times.

I. NEW REQUESTS FOR SERVICES

86

Every beneficiary that calls the clinic is briefly screened to gather basic demographic information, understand the reason for which they are seeking services, and orient them accordingly. The new requests represents the number of people who called requesting EMHC services. The outcome of the new requests in the adjacent chart represents the decision taken after the information was gathered from the potential beneficiary.

For the current period, beneficiaries in need of psychotherapy consultations were referred outside because it was not possible to give new appointments due to the long waiting list.

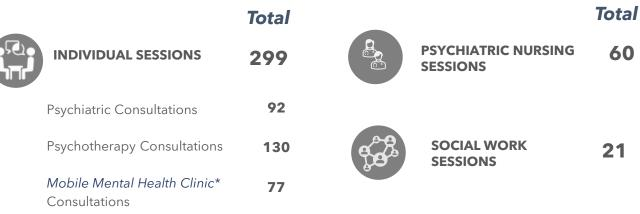


II. REFERRAL SOURCE



III. SERVICES PROVIDED

Total number of beneficiaries seen (first or follow-up visits): 241 Total number of sessions provided for the 241 beneficiaries: 380



* The Mobile Mental Health Clinic (MMHC) is an expansion of the Embrace Mental Health Center (EMHC). It was introduced in May 2023. The MMHC team travels across Lebanon by Embrace's bus, converted into an equipped clinic, to offer free psychiatric consultations, and provide prescribed medications as well as referral to the needed services.

A total of **27** appointments

or the **beneficiary did not**

show for his/her

appointment which

represents 4% and 2%

respectively out of total

for the month of October.

were either cancelled by the

beneficiary and not replaced

booked appointments (n=449)

IV. CANCELLED OR NO-SHOW APPOINTMENTS

69

Percent out of total cancelled or no-show

3%

20%



Cancelled same day & not replaced

- Cancelled 24h prior & replaced*
- Cancelled 24h prior & not replaced
- No Show

22%

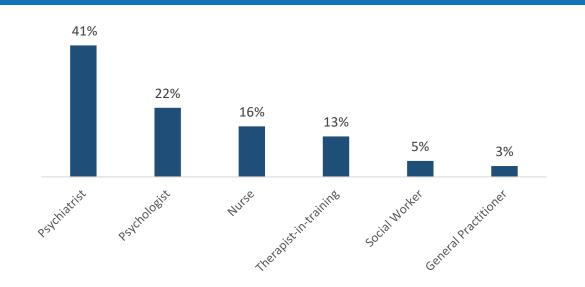
14%

TOTAL

69

* By an appointment to another beneficiary

V. TYPE OF PRACTICIONER SEEN



41%

VI. BENEFICIARIES SEEN

Total

96

241

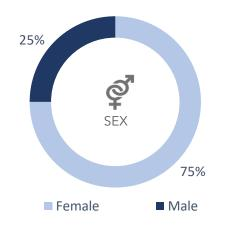
NUMBER OF BENEFICIARIES SEEN (firs	t session or follow up) 24 *	1
------------------------------------	-------------------------------------	---

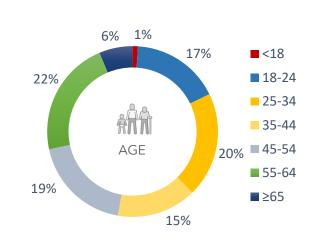
NUMBER OF NEW BENEFICIARIES SEEN (those whose first session was this month)

VII. NEW BENEFICIARY DEMOGRAPHICS

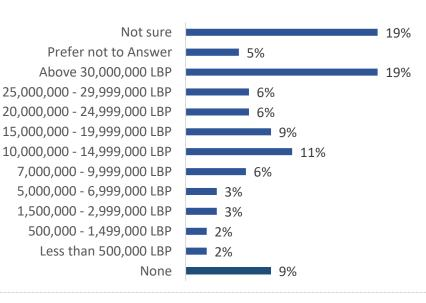
The below charts present basic demographic information for the <u>**new**</u> beneficiaries served during the reporting period (n=96).

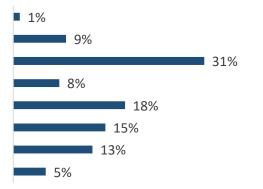






The mean age of beneficiaries was of **42** years old.



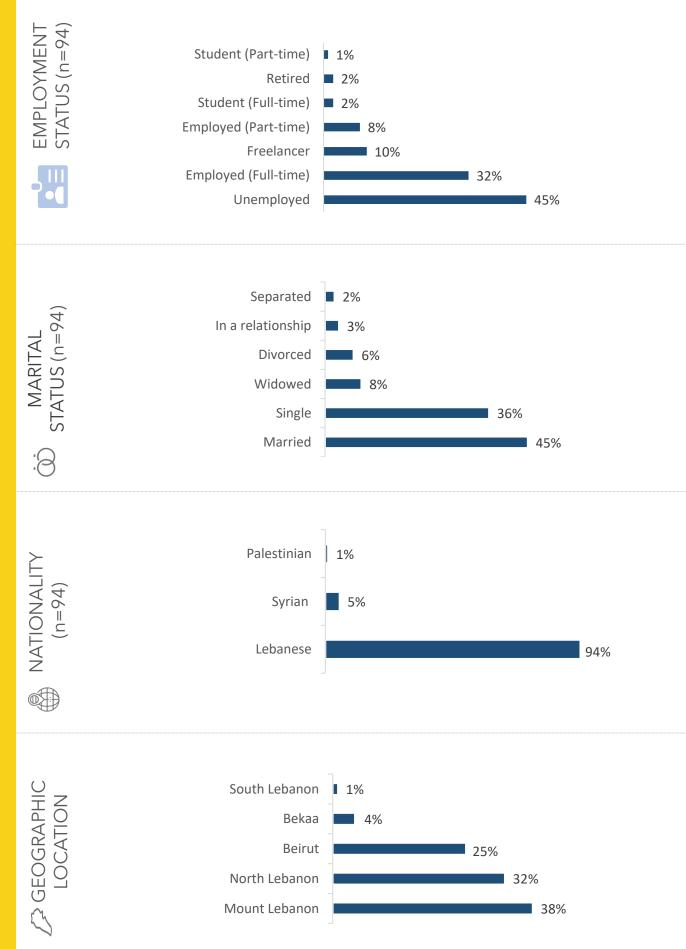


Doctoral/Medical Degree (MD, PhD) Master's Degree (MS, MA, DESS) Bachelor's Degree (BS,BA,DEA) Vocational/Technical Degree High School (10th to 12th Grade) Middle School (7th to 9th Grade) Primary/Elementary School (1st to 5th Grade) Did not Complete Primary Elementary

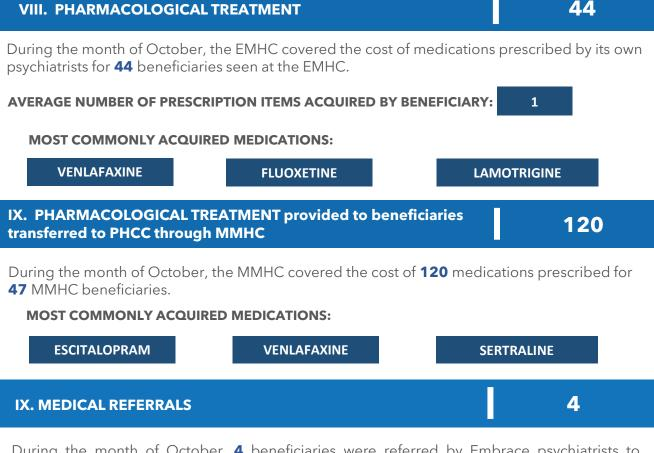


HIGHEST

INCOME STATUS (n=94)







During the month of October, **4** beneficiaries were referred by Embrace psychiatrists to Medical Diagnostic Treatment Center to undergo medical tests. The beneficiaries received blood tests measuring the levels of CBC, TSH and electrolytes among others. **All fees of medical testing were covered by Embrace.**

XI. MENTAL HEALTH SURVEY SCORES AT FIRST ENCOUNTER

The below charts present a summary of symptom severity for **EMHC and MMHC** beneficiaries **whose first session was this month** (i.e., the charts represent scores at beneficiaries' first session):

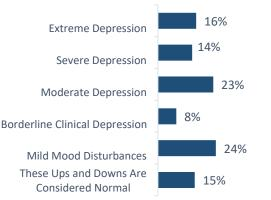
BDI II: Beck Depression inventory - a validated instrument used for measuring the severity of depression.

GAD-7: Generalized Anxiety disorder 7 - a validated instrument used for measuring the severity of anxiety.

ANXIETY SYMPTOM SEVERITY (n=91)

Severe 52% Moderate 26% Mild 17% Minimal 5%

DEPRESSIVE SYMPTOM SEVERITY (n=91)





MENTAL HEALTH SURVEY SCORES OVER 6 MONTHS

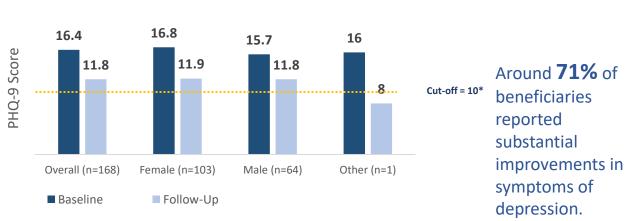
During their first visit, the beneficiaries are asked about common symptoms of depression and anxiety. As they progress through treatment, beneficiaries are asked to take the same surveys again every few months.

The questionnaires are:

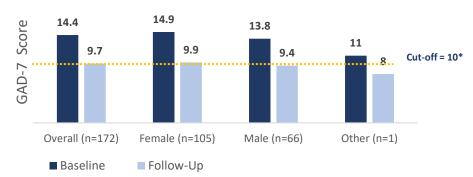
- 1. **PHQ-9**: a validated instrument for measuring the severity of depression.
- 2. GAD-7: a validated instrument for measuring the severity of anxiety.

Beneficiaries seen by psychiatrists are asked to fill the survey on each visit; Those seen by psychologists on the first session, every 12 sessions and on the last session; Those seen by therapists-in-training on the first session, every 3 months and on the last session.

A SNAPSHOT OF BENEFICIARY IMPROVEMENT OVER 6 MONTHS December 2022 - May 2023



*Note that the indicated cut-off score has been shown to have 89% sensitivity in detecting current depression (Manea et al., 2012)



Around **75%** of beneficiaries reported substantial improvements in symptoms of anxiety.

Levels of Anxiety Reported Pre and Post Treatment (n = 172)

*Note that the selected cut-off score has been shown to have 89% sensitivity in detecting current anxiety (Spitzer et al., 2006)

Levels of Depression Reported Pre and Post Treatment (n = 168)



XII. SOCIAL WORK

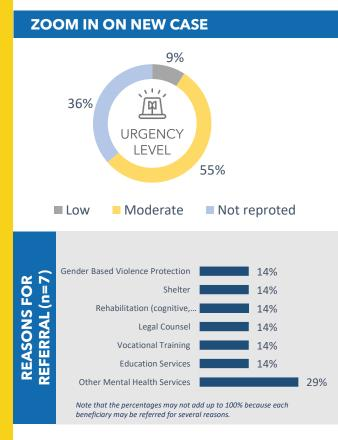
The mental health social worker at the **Embrace Mental Health Center** (EMHC) aims to provide a holistic approach to mental health care by offering psycho-social assistance to beneficiaries. The center is a resourced with a comprehensive referral database that is updated every 4 months and a linked with a network of governmental and non-governmental organizations that provide a wide range of psychosocial services from livelihood, shelter, basic assistance, child protection, and organizations catering to the needs of vulnerable groups such as refugees, LGBTQ community and persons affected by gender-based violence. The mental health social worker coordinates with a multi-disciplinary internal team of psychologists, psychologists, psychiatric nurse, and the National Lifeline (1564).

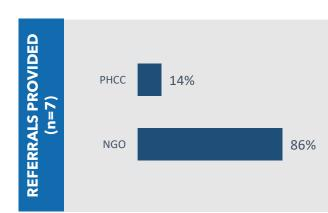
TOTAL NUMBER OF CONSULTATIONS *	21	TOTAL NUMBER OF ACTIVE CASES	14
1 st CONSULT# (EMHC)	4	TOTAL NUMBER OF CLOSED CASES	5
1 st CONSULT# (MMHC)	7		
FOLLOW UP** (EMHC)	9		
FOLLOW UP** (MMHC)	1		
TOTAL NUMBER OF BENEFICIARIES SEEN / (CONTACT	D 13	

*Total number of consultations: Refers to all social work consultations taking place between the Mental Health Social Worker and beneficiaries referred (may include more than 1 consultation per beneficiary)

Total Number of Active Cases: Refers to the number of beneficiaries who are still being followed up by the Mental Health Social Worker # 1st Consult: Refers to the number of beneficiaries who were referred for the first time during this month from EMHC and MMHC to social work services

**Follow up: Refers to the number of follow up consultations (out of the total consultations)

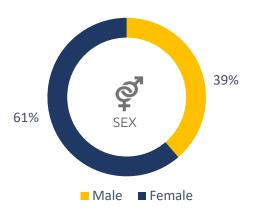


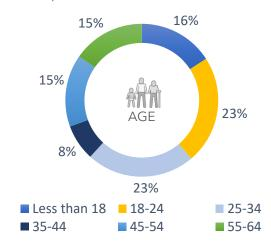


BENEFICIARY DEMOGRAPHICS

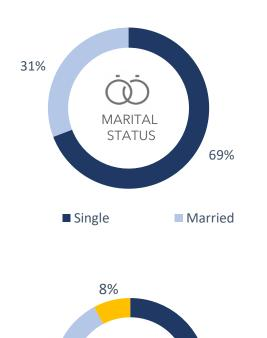
TOTAL NUMBER OF BENEFICIARIES SEEN / CONTACTED 13

The below charts present the demographics of **all** beneficiaries the social worker engaged with. This includes new cases and follow ups on other cases active from previous months.





The mean age of beneficiaries was **32** years old.

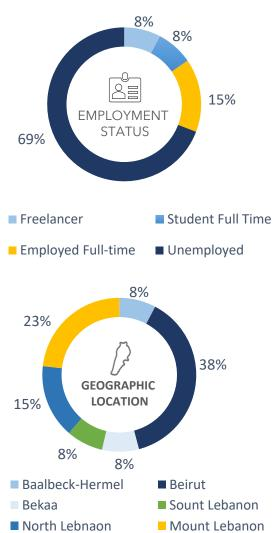


NATIONALITY

Syrian

61%

Not Reported



31%

Lebanese