





NATIONAL LIFELINE

LEBANON'S NATIONAL EMOTIONAL SUPPORT AND SUICIDE PREVENTION HELPLINE

in collaboration with the national mental health program at the ministry of public health

MONTHLY LIFELINE INDICATORS

REPORTING PERIOD
November 2023







INTRODUCTION

The Lifeline is the national helpline in Lebanon for emotional support and suicide prevention. As part of its mission, and in collaboration with the National Mental Health Program of the Ministry of Public Health (MOPH), aggregate data related to the Lifeline is captured, analyzed and disseminated on a monthly basis and annually for a yearly snapshot. The data is meant to offer a snapshot of the characteristics of callers to the helpline.

METHODOLOGY

The National Lifeline's trained operators capture anonymous data through a secure computerized system. The non-identifiable data is then analyzed and reported on a monthly basis.

The numbers in this report are meant to offer a snapshot of the population that the National Lifeline serves. Please note that while that this information is recorded as accurately as possible, not all information may always be available. Unless otherwise indicated, the frequencies and percentages reported in this document represents the percentage of observations in a given category out of the total nonmissing information. The metrics in this document can be considered representative of calls received during the reported time-period.

To cite this report: Lebanon's National Helpline (2023). Caller characteristics for November 2023.

www.embracelebanon.org









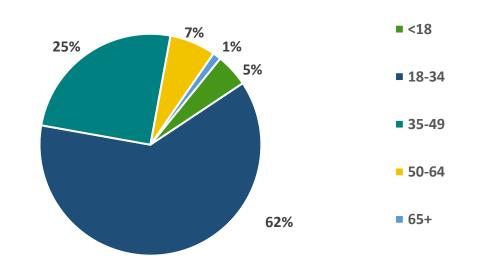
November 2023

TOTAL NUMBER OF CALLS WITH CAPTURED DATA

854

I. AGE OF CALLERS (n= 691)

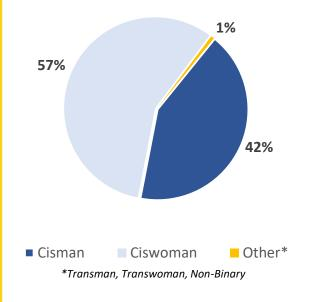




II. GENDER OF CALLERS

NATIONAL LIFELINE | MONTHLY REPORT | November 2023

III. COUNTRY OF CALLERS (n=847)





Lebanon



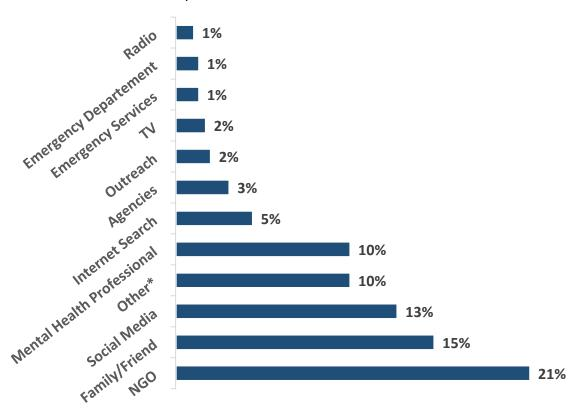




IV. HOW CALLERS HEARD ABOUT THE LIFELINE

*Note: Percentages may not add up to 100% because each caller may have more than one status.

A total of **280 callers** informed us of how they first learned about the National Lifeline. The below chart summarizes their responses.

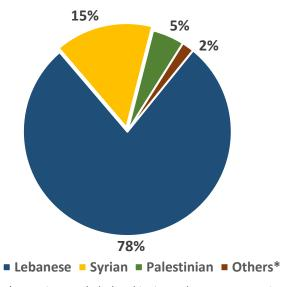


*Doctor, United Nations, Training, Frequent or Previous Caller, Enterprise, University, Operator

V. SEXUAL ORIENTATION OF CALLERS

8% of calls received by the Embrace Lifeline come from self-identifying LGBTQI+ individuals.

VI. NATIONALITY OF CALLERS (n=695)



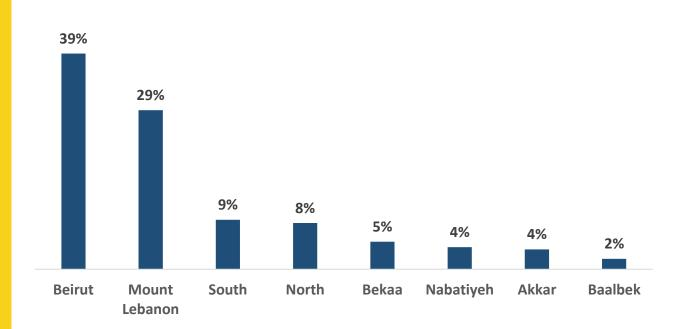
*Armenia, Bangladesh, Ethiopia, Jordan, Kenya, Kuwait, Lao People's Democratic Republic, Sudan, Yemen



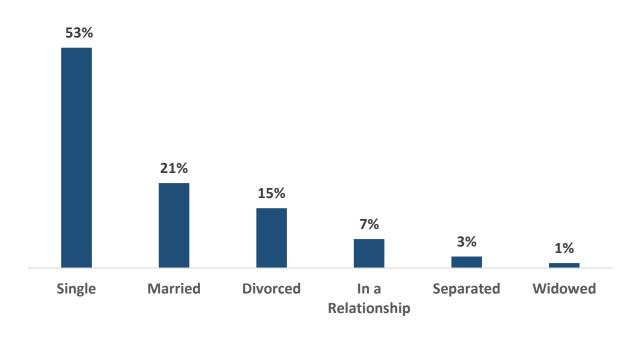




VII. REGION OF RESIDENCE AMONG CALLERS FROM LEBANON (n=646)



VIII. MARITAL STATUS OF CALLERS (n=557)



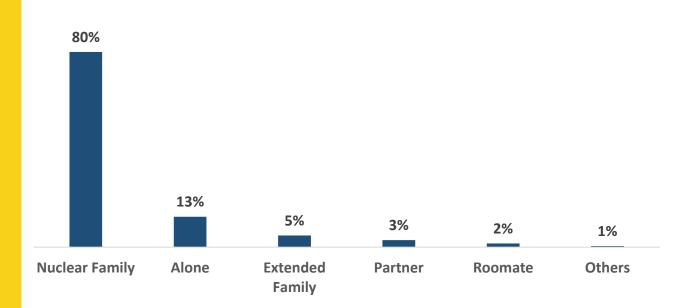




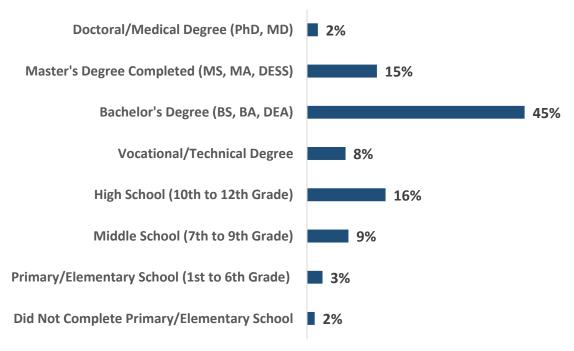


IX. CALLER LIVING WITH (n=586)

*Note: Percentages may not add up to 100% because each caller may endorse more than one living status.



X. HIGHEST LEVEL OF EDUCATION OF CALLERS (n=552)



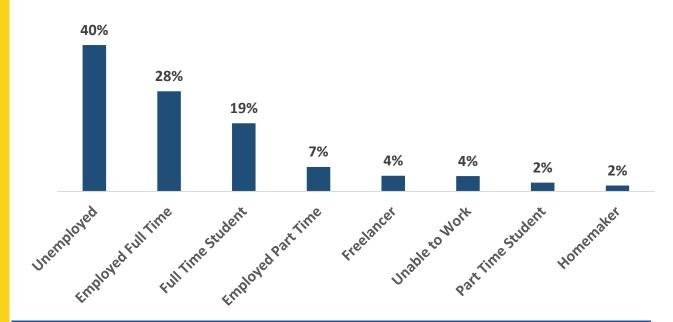




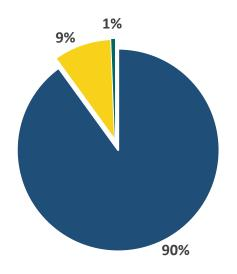


XI. EMPLOYMENT OF CALLERS (n=577)

*Note: Percentages may not add up to 100% because each caller may have more than one status.



XII. CHANGE IN LEVEL OF DISTRESS FROM BEGINNING TO END OF CALL



90% of calls with available data for this indicator (n=181) reported a decrease in the level of distress from the beginning of the call to the end of the call. 9% of calls were from individuals whose level of distress did not change from the beginning to the end of the call. 1% of calls reported to have increase in their level of distress from beginning to the end of the call.

*Note: In some callers, the level of distress may continue to be high even after seeking support from an emotional support service such as the National Lifeline, as the intensity of their distress may be linked to stressors, they are facing that may remain unresolved. The Lifeline will orient callers to available resources and services depending on their needs. When received, such services would decrease their psychological distress.

XIII. CALLERS CURRENTLY SEEKING MENTAL HEALTH SERVICES

49% of calls with available data for this indicator (n=577) are from individuals who reported currently receiving *at least 1* mental health service.



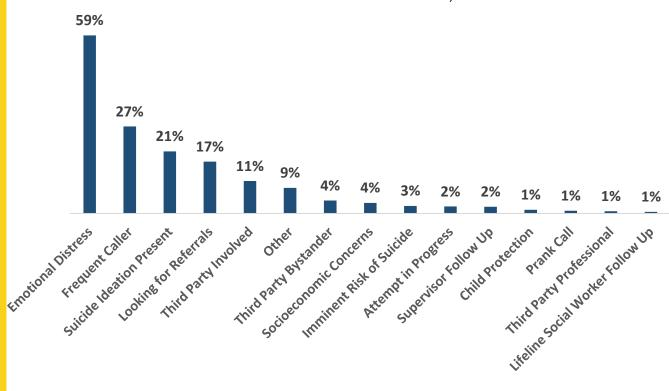




XIV. TYPE OF CALL

*Note: This indicator is assessed by the operator based on their conversation with the caller.

Percentages may not add up to 100% because the caller can express more than one type of concern (e.g., a caller could express both socioeconomic concerns and emotional distress).



XV. SUICIDE ATTEMPT ONGOING

2% of calls were from individuals who had a suicide attempt that was ongoing during the call.







XXII. ASSOCIATION BETWEEN THE CALLERS' CHARACTERISITCS AND TYPES OF CALL

To note that the below is a bivariate analysis. The founded associations can be confirmed using a multivariable analysis by taking the effects of third variables into consideration.

To identify predictors associated with the most frequent types of call such as the "Emotional Distress (ED)", the "Frequent Callers (FC)" and the "Suicidal Ideation (SI)" respectively & the callers' characteristics, a bivariate analysis was conducted. There were significant associations between:

- Having an ED type of call and age, gender, employment status, and seeking MH services. ED callers were younger and mostly cismen, more likely to be unemployed and less likely to be employed full time and were mostly seeking MH services.
- Having a FC type of call and gender, governorate, marital status, employment status, and seeking MH services. FC callers were mostly cismen, living in Beirut or Mount Lebanon areas, and were mostly single. They were less likely to be employed full-time and freelancers, more likely to be full-time or part-time students. Furthermore, they seek MH services more than non-FC.
- Having an SI type of call and age, gender, and employment status. Callers with SI were younger and cismen. They were more
 likely to be unemployed or full-time students and were less likely to be employed full-time and freelancers.

	F,	ational Dist		F	annont Callan	•	Ç;	icidal Idaati-	
	Emotional Distr					equent Callers		Suicidal Ideation	
	Yes	No	P-value	Yes	No	P-value	Yes	No	P-value
Age	30.4±11.0	32.7±13.1	0.03	31.5±9.3	30.9±12.9	0.5	28.9±10.4	31.9±12.0	0.003
Gender			0.006			<0.001			0.003
Cisman	237 (46.7)	126 (36.3)		140 (56.5)	223 (36.8)		93 (52.5)	270 (39.9)	
Ciswoman	267 (52.7)	219 (63.1)		108 (43.5)	378 (62.4)		82 (46.3)	404 (59.7)	
Other	3 (0.6)	2 (0.6)		0 (0.0)	5 (0.8)		2 (1.1)	3 (0.4)	
Marital Status			0.4			<0.001			0.2
Single	218 (54.6)	81 (51.3)		157 (75.1)	142 (40.8)		84 (61.3)	215 (51.2)	
Married	74 (18.5)	41 (25.9)		0 (0.0)	115 (33.0)		23 (16.8)	92 (21.9)	
Widowed/Divorced/ Separated	73 (18.3)	31 (19.6)		50 (23.9)	54 (15.5)		22 (16.1)	82 (19.5)	
In a Relationship	34 (8.5)	5 (3.2)		2 (1.0)	37 (10.6)		8 (5.8)	31 (7.4)	
Governorate			0.6			<0.001			0.9
Beirut	169 (38.1)	84 (41.4)		100 (44.2)	153 (36.4)		61 (40.1)	192 (38.9)	
Mount Lebanon	127 (28.7)	60 (29.6)		75 (33.2)	112 (26.7)		43 (28.3)	144 (29.1)	
South-Nabatieh	63 (14.2)	21 (10.3)		38 (16.8)	46 (11.0)		20 (13.2)	64 (13.0)	
North-Akkar	55 (12.4)	23 (11.3)		10 (4.4)	68 (16.2)		16 (10.5)	62 (12.6)	
Bekaa-Baalbek	29 (6.5)	15 (7.4)		3 (1.3)	41 (9.8)		12 (7.9)	32 (6.5)	
Education			0.5			0.1			0.6
Below University	133 (38.9)	52 (35.6)		71 (33.8)	114 (41.0)		44 (36.1)	141 (38.5)	
University Level	209 (61.1)	94 (64.4)		139 (66.2)	164 (59.0)		78 (63.9)	225 (61.5)	
Employment									
Unemployed	177 (44.4)	45 (29.4)	0.001	71 (45.8)	151 (38.0)	0.09	71 (49.0)	151 (37.1)	0.01
Employed Full Time	95 (23.8)	57 (37.3)	0.002	33 (21.3)	119 (30.0)	0.04	21 (14.5)	131 (32.2)	<0.001
Student Full Time	70 (17.5)	33 (21.6)	0.2	37 (23.9)	66 (16.6)	0.05	36 (24.8)	67 (16.5)	0.02
Freelancer	19 (4.8)	5 (3.3)	0.4	2 (1.3)	22 (5.5)	0.02	1 (0.7)	23 (5.7)	0.01
Employed Part Time	27 (6.8)	10 (6.5)	0.9	9 (5.8)	28 (7.1)	0.5	7 (4.8)	30 (7.4)	0.2
Student Part Time	10 (2.5)	3 (2.0)	1.0	9 (5.8)	4 (1.0)	0.002	1 (0.7)	12 (2.9)	0.2
Unable to Work	18 (4.5)	5 (3.3)	0.5	3 (1.9)	20 (5.0)	0.1	7 (4.8)	16 (3.9)	0.6
Homemaker	6 (1.5)	3 (2.0)	0.7	0 (0.0)	9 (2.3)	0.07	3 (2.1)	6 (1.5)	0.7
Currently Seeking MH	Service								
	219 (51.7)	61 (39.9)	0.01	139 (78.1)	141 (35.3)	<0.001	77 (51.3)	203 (47.5)	0.4